

Emergency Management Updates

Public Safety Committee | April 7, 2025

APOLIS MA



Ward 6 Food Friday Program

Public Safety Committee | April 7, 2025



Food Friday Overview

- The Food Friday Program provides boxes of fresh and canned fruits and vegetables, frozen meat, rice, pasta and other non perishable foods to residents of Annapolis.
- Distributes approximately 300 boxes of food every week to support 890 Annapolitans facing food insecurity. Program is Volunteer run.
- OEM provides administrative oversight of the program.
- Rec & Parks provides work space in the Pip Moyer Gymnasium.
- Food is provided by Anne Arundel Food Bank.
- Alderwoman O'Neill is the organizer of the program.
- **<u>NEW</u>**: Food Friday is partnering with Pastor Sheryl Menendez to eliminate Food Insecurity within the Robinwood community.







Ward 6 Food Friday Statistics

Total Number of Food Boxes prepared for Ward 6: 81

These Food Boxes Benefit:

- 81 Families
- 310 Individuals
- 21 Seniors
- 149 Children

Tyler Ave. Residents: 138 individuals and 28 Families

(Accounts for 36.3% of deliveries in Ward 6)

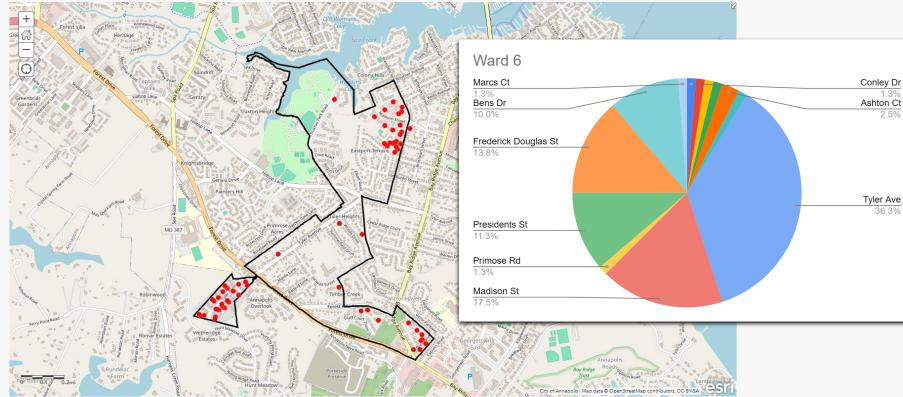






Ward 6 Food Friday Recipients Map







Substance Use Disorder Update Ward 6 & End of Year Report (2024)

Public Safety Committee | April 7, 2025

APOLIS MP

Ward 6: 2024 Data Review

Data is provided by APD and is the best available information as of April 3, 2025.

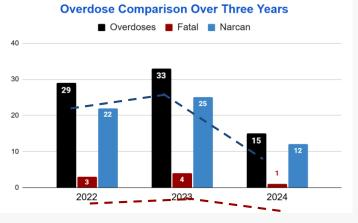
2024: Ward 6 Overview

- Compared to previous years, Ward 6's reported overdoses in 2024 were the lowest since 2015.
 - 2024 = 15 overdoses
 - 2015 = 17 overdoses
 - 2016 = 26 overdoses
 - 2021 = 30 overdoses
- Ward 6 reported the 3rd highest number of overdoses compared to the other wards.

• #1 = Ward 4 (22) and #2 = Ward 3 (18)

- One (1) fatal overdose was reported in Ward 6, whereas in 2023, Ward 6 had 4 fatal overdoses.
- Narcan usage was reported to have been used in 80% of overdoses in Ward 6





For this chart, the black column (overdoses), accounts for all overdoses, including pending/fatal



2024: Locations of Overdoses (Ward 6)

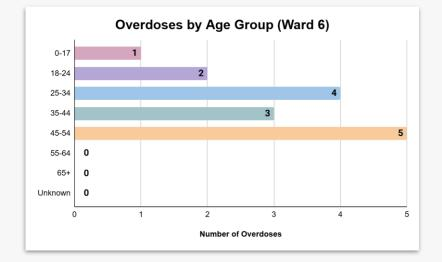
- (6) Madison St
- (3) Frederick Douglas St
- (3) President St
- (2) Marda Ln
- (2) Tyler Ave
- (1) Bens Dr

Identified hotspot(s): 67% of Ward 6's overdoses are along or within two blocks of President St.

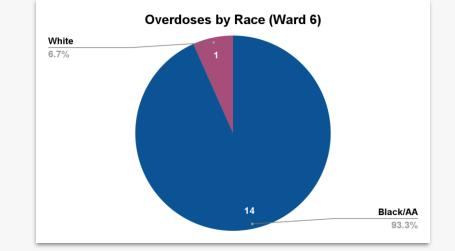




2024: Demographics (Ward 6)



Ward 6 age ranges align with the historical trend Citywide with 25-34, 35-44 and 45-54 groups having the most overdoses.



Black/AA represented the largest group for overdoses in Ward 6 for 2024. In 2024, 65% of all overdoses in the City where African American.

2024: Fatalities (Citywide)

Ward 1 Ward 2 Ward 3 Ward 4 Ward 5 Ward 8 Ward 6 Ward 7

Reported Fatal Overdoses in 2024 6 Confirmed | 5 Pending

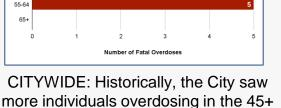
WARD 6: Reported one fatal overdose. Lowest in 7 years.

CITYWIDE: Reported the lowest number of fatal overdoses since 2018.

CITYWIDE: Black/AA represented the largest group for fatal overdoses in 2024. However, in 2022 and 2023, the White population lead in fatal overdoses.

Black/AA White

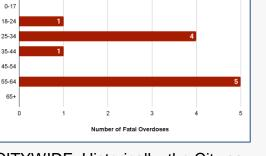
Fatal Overdoses Citywide by Race in 2024 6 Confirmed | 5 Pending



age range, specifically Black/AA males.

Fatal Overdoses by Age Group Citywide in 2024 6 Confirmed | 5 Pending

25-3





2024: Vending Machine & Wellmobile

Vending Machine

- Eastport is the first community-based vending machine location in the City and in Anne Arundel County
- 1,800+ naloxone kits across 8 machines since full launch.
- Community Feedback
 - Positive feedback about items in machine being free and available.
 - Additional feedback regarding concern about limited hours/availability

Wellmobile

- Every Wednesday at Harbour House from 12-2:30 PM.
- A majority of Hep C/HIV testing requests come from Annapolis.
- Health Department reports that they have regular visitors that come and ask for "their bag" which includes Narcan, hygiene kits, feminine products, condoms; Regular requests for blood pressure checks.

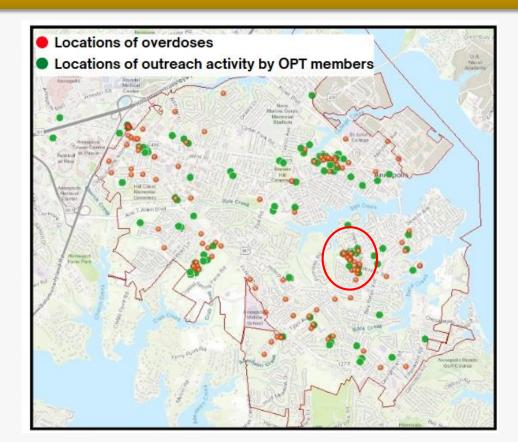






2024: OPT Efforts





2024 End of Year Substance Use Disorder Report

2024: The Successes (Citywide)




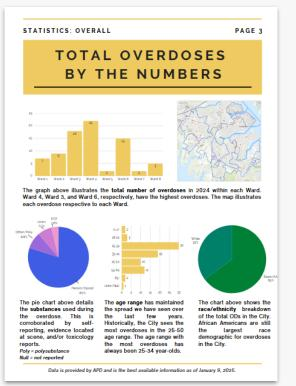
- Last year, the City saw the lowest number of total overdoses since record keeping started in 2015 (48).
- Three of the last four years saw a decrease in overdoses compared to the previous year.
- Last year's decrease of 34% was the largest ever.
- The second year since 2015 where total overdose counts for the City were under 100
- Narcan was used in over 70% of overdoses for the 6th year in a row
- Fatal overdoses tied for 3rd lowest since 2015

2024: The Challenges (Citywide)

- HILL OF MANYON
- Fatal overdoses account for at least 10% of all overdoses for the 5th straight year
- The 25-34 year old population remains the highest overdose group
- On average, the Black population makes up 54% of total overdoses while the white population averages 43% (reverse from the county's numbers)
- First time contact by our outreach APD SUD is less than 10% and less than half of those accept some kind of treatment
- Full accounting of Narcan remains elusive, individuals recover and do not call 911
- Most fatal overdoses have zero Narcan administered

End of Year Report









Thank You!

